# Upper Extremity Injuries: The Common and Commonly Missed

Arun Sayal, MD Emergency Physician, University of Toronto



### This session will be recorded

- We are recording this Zoom session so that it can be watched again at your convenience, and so that we can share it with your colleagues who were not able to join us today.
- ☐ If you would prefer that this recording not be shared with your EM colleagues, please email amcknight@ghem.ca within 24 hours of the session.
- We will share the presentation slides and other materials (journal articles, etc.) by email; you will have access to all materials regardless of whether the recording is shared.

2

#### Please also note:

1

- ☐ The information in this presentation and the video recording is up to date as of the date it was recorded Nov 26, 2020.
- ☐ It has not been updated to include any subsequent advances in practice, and the information presented in this video does not replace hospital, health centre, or governmental guidelines.





3 4

## 'TRAMP'

T - Traction

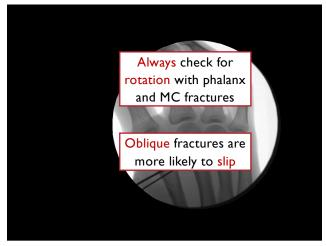
R - Reduction

A – Apply splint materials

M - Mold

5

P - Position



6

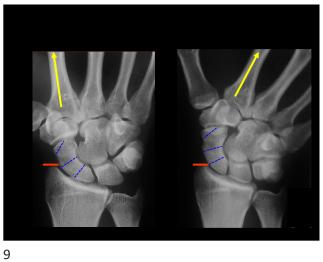
8

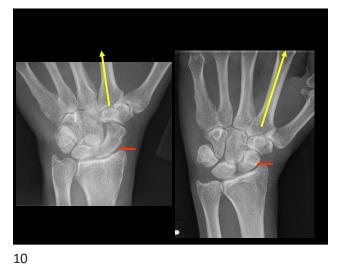
## Common

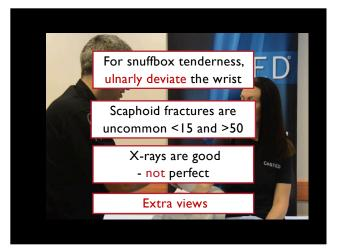
Stable Dorsal Disloc'n
Boxer's Fracture

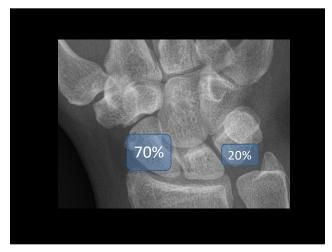
Commonly Missed / Mismanaged

Unstable Dorsal Disloc'n
Volar PIP Disloc'n
MC Shaft Fracture
Rotation

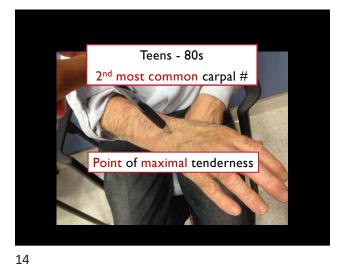




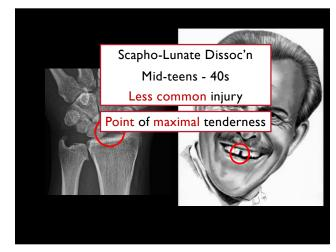




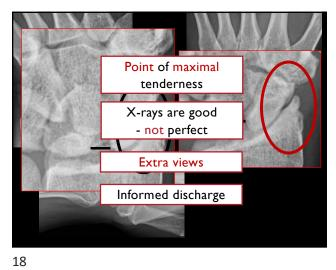


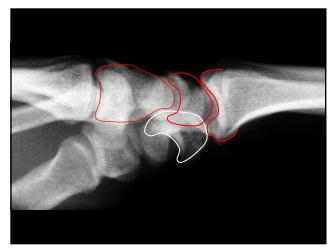


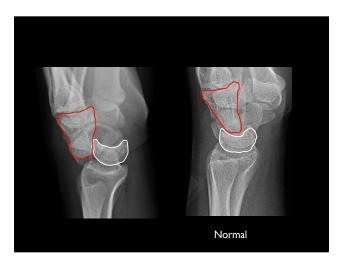








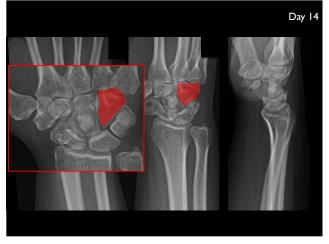


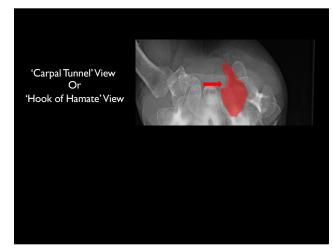






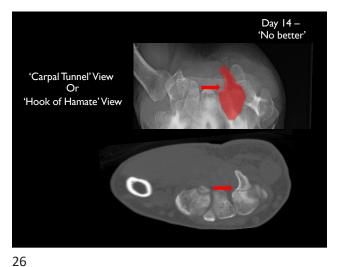
21





23 24





25



Commonly Missed / Mismanaged

3 tests for scaphoid Rest of carpals

27 28

# **Upper Extremity Injuries:**

The Common and Commonly Missed

Arun Sayal, MD Emergency Physician, University of Toronto

